Connecting a Constant Contact Account to your GiveSmart Fundraise Account

Last Modified on 09/25/2023 1:19 pm PDT

The first step to sending email within GiveSmart Fundraise is to connect your Constant Contact account to your GiveSmart Fundraise Account. For more about the entire process of sending email in GiveSmart Fundraise, click here.

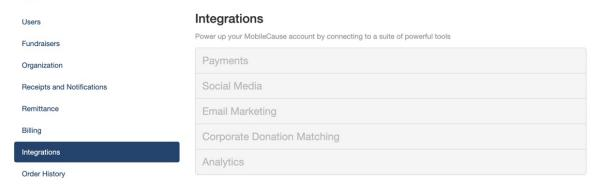
To connect your Constant Contact account to your GiveSmart Fundraise account, you can set it in the **Integrations** category found in the **Settings.**

• Click on **Settings** (the Gear icon)

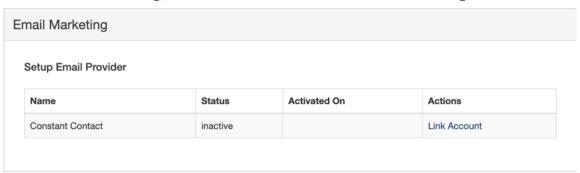


• Click on the **Integrations** category on the left, then the Email Marketing section in the middle.





• Once in Email Marketing, click on the Link Account link to start the integration.



• You will need to then log into your Constant Contact account.

Constant Contact*				
Log in				
Enter username				
Enter password				
Log in				
Remember my username				
© Constant Contact, Inc. 1996-2018				

Click **Allow** to link the two systems. When you do this, GiveSmart Fundraise will have access to your Constant Contact account to sync your contacts, to send emails designed and reported in GiveSmart Fundraise while using the powerful email engine in Constant Contact.



Allow Access?

MobileCause Production would like to access and/or update your Constant Contact account.

Allow

Deny

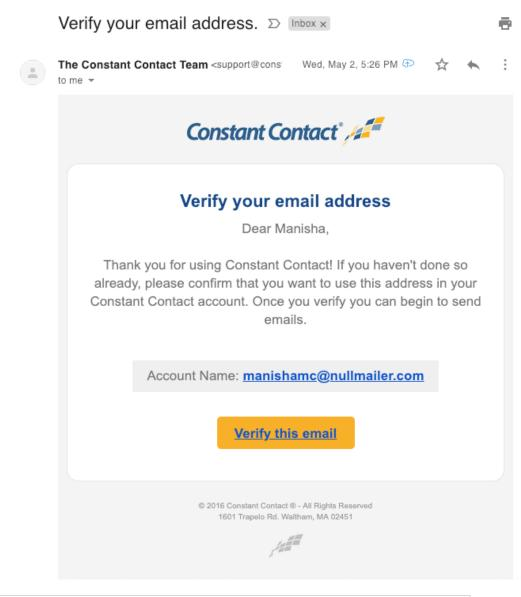
You should only grant access to applications you trust with your Constant Contact account information.




© Constant Contact, Inc. 1996-2014 Privacy Statement California Privacy Rights Anti-Spam Policy Terms & Conditions

At this point, you will want to check your email for a message from support@constantcontact.com to **Verify your email address**. Click the **Verify this email** button.

If you do not verify the email address from the Constant Contact email, you will not be able to actually send messages through the GiveSmart Fundraise Email Design Studio and Constant Contact.





In GiveSmart Fundraise, you should be taken to the Sync page with a notice that the account is linked.

✓ We've linked your account. To get started sending emails, let's sync your contacts.

You can click **Sync Settings** to do an initial sync of your Constant Contact contacts to GiveSmart Fundraise, bringing in your email lists. For more on the sync options, **click here**.

If you wish to sync your contacts later, you can do so from **Settings > Integrations > Email**

Marketing > Sync Settings.

Name	Status	Activated On	Actions
Constant Contact	active	03/14/2018 14:38	Sync Settings